

FREEDOM® COLLECTION, PANEL-READY













Also Available In:

T42BT110NS – Pre-Assembled with Masterpiece® Handles T42BT120NS – Pre-Assembled with Professional Handles

#### **FEATURES & BENEFITS**

- ThermaFresh® Pro drawers optimize temperature and humidity, preserving fresh foods longer than traditional drawers
- Intuitively customize settings with the redesigned full-color touchscreen control panel. Wi-Fi connectivity enables additional control settings with the Home Connect® app.
- Flex drawer can be utilized as an additional refrigerator or freezer space for maximum versatility
- Dual ice maker provides two sizes of ice, diamond ice and cocktail ice, perfect for entertaining
- See what's inside without opening the door with cameras located in the refrigerator compartment

STYLE	
Door Style	Custom Panel
Handle Style	Custom Handle
Interior Finish	Stainless Steel
INNOVATION	
Wi-Fi-Enabled for Control with Home Connect® App	Yes
Remote Monitoring and Control	Yes
iService Remote	Yes
Remote System Upgrade	Yes
4 Drawer Design	Yes
Diamond Ice (Small) and Cocktail Ice (Large)	Yes
Camera in the Appliance	4

PERFORMANCE	
ThermaFresh® Pro	Yes
Dual Compressor	Yes
Dual Evaporators	Yes
Quick Ice	Yes
Automatic Defrosting	Yes
	·

#### Modes

Eco, Sabbath, Shopping, Vacation, Demo, Quick Ice, SuperCool, SuperFreeze

Internal Water Dispenser	Yes
One Touch BottleFill	Yes
Water Filter (6 Months)	Yes
Air Fresh Filter	Yes
Ethylene Filter (6 Months)	2

CAPACITY AND STORAGE	
Total Capacity (cu. ft.)	23.1 cu. ft.
Refrigerator Capacity (cu. ft.)	15.3 cu. ft.
Freezer Capacity (cu. ft.)	7.8 cu. ft.
Ice Maker Drawer Capacity (cu. ft.)	1.6 cu. ft.
ThermaFlex <sup>™</sup> Convertible Drawer Capacity (cu. ft.)	2.2 cu. ft.
Full-Extension Freezer Storage Drawer	2
Full-Extension Icemaker Drawer	1
Full-Extension ThermaFlex™ Convertible Drawer	1

Convertible Drawer Modes

Freezer (0° F), Soft Freeze (10° F), Meat/Fish (30° F), Beverage (34° F), Deli and Cheese (34° F), Fridge (37° F), Pastry (39° F)

Full Extension Thermafresh® Pro Crisper Drawers 2

ThermaFresh® Crisper Drawer Modes (° F/Humidity)

Vegetables (32° F/High), Fruit (32° F/Low) Meat (30° F/Low), Fish (30° F/Low), Deli (34° F/Low), Cheese (35° F/Low), Beverages (34° F/Low), Mixed (32° F/Low), Charcuterie (35° F/Low)

Storage Shelves	4 Adjustable, 1 Fixed
Hanging Deli Drawer	1
Standard Door Bins	2 Adjustable, 2 Fixed
Gallon Door Bins	2 Adjustable
GENERAL FEATURES	

GENERAL FEATURES	
Color Touch Screen Control Panel	Yes
Water Filter Replacement Indicator	Yes
Dual Ice Makers with Diamond Ice and Cocktail Ice	Yes
Ice Production (24 Hrs.), Diamond Ice (lbs.)	4.5 lbs.
Ice Production (24 Hrs.) Cocktail Ice (lbs.)	2.7 lbs.
Ice On/Off	Yes
Quick Ice	Yes
Ice Storage Capacity (lbs.)	8.7 lbs.
LED Interior and Drawer Lighting	Yes
Independent Cooling Systems	2

Page 1 of 4 4 / 24



FREEDOM® COLLECTION, PANEL-READY

GENERAL FEATURES (CONTINUED)	
Open Door Assist	No
Door Alarm	Yes
Childproof Lock	Yes
Cooling System	Multi-Air-Flow
Maximum Sound Level	39 dBA
SoftClose Door	Yes
SoftClose Drawers	Yes
Star-K Certified Sabbath Mode	Yes
ENERGY STAR® Certified	Yes
Annual Energy Consumption	631 kWh / yr*
OPERATING TEMPERATURE	
Refrigerator: 33°F (1°C) to 43°F (6°C)	
Freezer Drawers: -7°F (-22°C) to 6°F (-14°C)	
ThermaFlex™ Drawer: 7 Preset Modes	
ThermaFresh® Pro Crisper Drawers: 10 Preset Mode	es
SuperCool: -34°F (-1°C) for Approximately 8 Hours	
SuperFreeze®: -15°F (-26°C) for Approximately 8 Ho	ours
the state of the s	
INSTALLATION FEATURES	
INSTALLATION FEATURES Four Point Front Adjustable with 4 Wheels	Yes
	Yes
Four Point Front Adjustable with 4 Wheels	I
Four Point Front Adjustable with 4 Wheels  Attachment Method to Cabinetry	I
Four Point Front Adjustable with 4 Wheels  Attachment Method to Cabinetry  4 Fixation Brackets, Fixed at 4 Corners of Appliance	e, No Visible Screws
Four Point Front Adjustable with 4 Wheels Attachment Method to Cabinetry 4 Fixation Brackets, Fixed at 4 Corners of Appliance Front Serviceable	, No Visible Screws Yes
Four Point Front Adjustable with 4 Wheels Attachment Method to Cabinetry 4 Fixation Brackets, Fixed at 4 Corners of Appliance Front Serviceable Anti-tip Bracket Included	e, No Visible Screws Yes Yes
Four Point Front Adjustable with 4 Wheels Attachment Method to Cabinetry 4 Fixation Brackets, Fixed at 4 Corners of Appliance Front Serviceable Anti-tip Bracket Included Frame Kit Included	e, No Visible Screws Yes Yes
Four Point Front Adjustable with 4 Wheels Attachment Method to Cabinetry 4 Fixation Brackets, Fixed at 4 Corners of Appliance Front Serviceable Anti-tip Bracket Included Frame Kit Included TECHNICAL SPECS	Yes Yes Yes 110-120 V, 60 Hz,
Four Point Front Adjustable with 4 Wheels Attachment Method to Cabinetry 4 Fixation Brackets, Fixed at 4 Corners of Appliance Front Serviceable Anti-tip Bracket Included Frame Kit Included TECHNICAL SPECS Required Power Supply	Yes Yes Yes 110-120 V, 60 Hz, 15 Amp
Four Point Front Adjustable with 4 Wheels Attachment Method to Cabinetry 4 Fixation Brackets, Fixed at 4 Corners of Appliance Front Serviceable Anti-tip Bracket Included Frame Kit Included TECHNICAL SPECS Required Power Supply Plug Type	Yes Yes Yes 110-120 V, 60 Hz, 15 Amp 3-Prong
Four Point Front Adjustable with 4 Wheels Attachment Method to Cabinetry 4 Fixation Brackets, Fixed at 4 Corners of Appliance Front Serviceable Anti-tip Bracket Included Frame Kit Included TECHNICAL SPECS Required Power Supply Plug Type Power Cord Length (inches)	Yes Yes Yes 110-120 V, 60 Hz, 15 Amp 3-Prong
Four Point Front Adjustable with 4 Wheels Attachment Method to Cabinetry 4 Fixation Brackets, Fixed at 4 Corners of Appliance Front Serviceable Anti-tip Bracket Included Frame Kit Included TECHNICAL SPECS Required Power Supply Plug Type Power Cord Length (inches) DIMENSIONS AND WEIGHT	Yes Yes Yes 110-120 V, 60 Hz, 15 Amp 3-Prong 118"
Four Point Front Adjustable with 4 Wheels  Attachment Method to Cabinetry  4 Fixation Brackets, Fixed at 4 Corners of Appliance Front Serviceable  Anti-tip Bracket Included  Frame Kit Included  TECHNICAL SPECS  Required Power Supply  Plug Type  Power Cord Length (inches)  DIMENSIONS AND WEIGHT  Overall Width (Inches)	Yes Yes Yes 110-120 V, 60 Hz, 15 Amp 3-Prong 118" 41 1/4" 83 9/16" Min. –
Four Point Front Adjustable with 4 Wheels Attachment Method to Cabinetry 4 Fixation Brackets, Fixed at 4 Corners of Appliance Front Serviceable Anti-tip Bracket Included Frame Kit Included TECHNICAL SPECS Required Power Supply Plug Type Power Cord Length (inches) DIMENSIONS AND WEIGHT Overall Width (Inches)	Yes Yes Yes 110-120 V, 60 Hz, 15 Amp 3-Prong 118" 41 1/4" 83 9/16" Min. – 85 1/2" Max.
Four Point Front Adjustable with 4 Wheels Attachment Method to Cabinetry 4 Fixation Brackets, Fixed at 4 Corners of Appliance Front Serviceable Anti-tip Bracket Included Frame Kit Included TECHNICAL SPECS Required Power Supply  Plug Type Power Cord Length (inches)  DIMENSIONS AND WEIGHT Overall Width (Inches)  Overall Height (Inches)	yes Yes Yes Yes 110-120 V, 60 Hz, 15 Amp 3-Prong 118" 41 1/4" 83 9/16" Min. – 85 1/2" Max. 24"

OPTIONAL ACCESSORIES	
Stainless Steel Panel Kit (6 Panels)	TFL42IT100
Professional Handle Kit 4 Qty – 36" Door Handles	PR3642IT10
Masterpiece® Handle Kit 4 Qty – 36" Door Handles	MS3642IT10
Frame Kit	FRAMEKIT30
Combination Kit	COMBIKIT10
Replacement UltraClarityPro® Water Filter	REPLFLTR55
Replacement Ethylene Starter Kit (Part No.)	17006999
Replacement Ethylene Filter Packets (Part No.)	17007000
Water Filter Bypass (Part No.)	11049963
WARRANTY	
Limited Warranty, Parts & Labor	2 Years
Limited Warranty, Sealed System and Compressor, Parts & Labor	6 Years
Limited Warranty, Sealed System and Compressor, Parts Only	12 Years
SUPPLEMENTAL MATERIAL	
CAD File	Click Here to Download
Installation Manual	Click Here to Download
Use & Care Guide	Click Here to Download
Warranty	Click Here to Download
Energy Guide	Click Here to Download
Home Connect® Quick Start Guide	Click Here to Download

Page 2 of 4 4 / 24

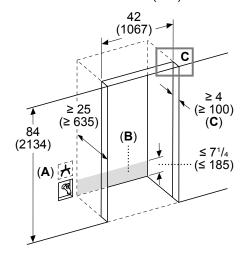
 $<sup>{\</sup>color{red}^{\star}}\textbf{Estimated annual energy consumption. Exact usage may vary.}$ 

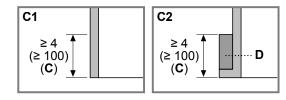


FREEDOM® COLLECTION, PANEL-READY

#### FLUSH INSTALL CUTOUT DIMENSIONS

#### Measurements in inches (mm)





A: Socket

B: Area for water and electric line routing

C: Furniture return

C1: Frameless cabinet C2: Framed cabinet

D: Filler

#### **PLANNING NOTES**

Recess Depth: The refrigerator is fully flush integrated when installed in a 25" (635mm) deep cabinets with a typical panel thickness of 3/4" (19mm). Recess depth depends on kitchen design and panel thickness.

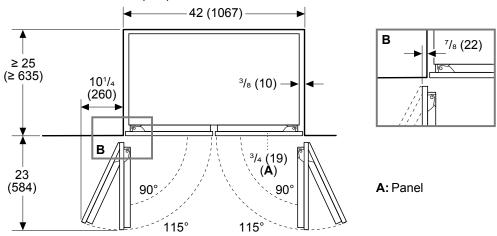
Electrical Supply: The electrical supply outlet (A) is recommended to be located in an adjacent cabinet for safety and serviceability. If it is not possible due to the construction to connect the appliance to a power outlet next to it (A), connect the appliance to a power outlet behind the appliance (B). This alternative position of the power outlet is permissible only if you can switch off the outlet with a circuit breaker in the fuse box.

Water Supply: cold water supply is required for water dispenser and icemaker operation. Water pressure must be between 29 and 116 p.s.i. The water supply is recommended to be located in an adjacent cabinet or other area that can be accessed after the appliance is installed.

Furniture Return: The interior furniture return (C) will be partially visible when the refrigerator door is opened. Top and side returns should be finished to match the exterior furniture at a minimum depth of 4" (102 mm). Ensure that the side walls of the cutout (C) are completely flush to a depth of at least 4" (102 mm).

#### FLUSH INSTALL TOP VIEW CLEARANCES

#### Measurements in inches (mm)



#### PLANNING NOTES

Door Panels & Handles: Clearance dimensions are based on a door panel (A) thickness of 3/4" (19mm). Additional clearances must be added for handles and door panels thicker than 3/4" (19mm).

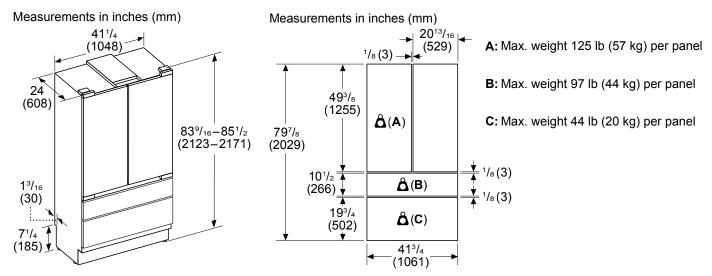
Clearance Requirements: The required clearances for the maximum door opening angle of 115° should be followed. The minimum required clearance to fully access all compartments is 90° door opening angle (B).

> 4 / 24 Page 3 of 4



FREEDOM® COLLECTION, PANEL-READY

#### PRODUCT AND PANEL DIMENSIONS



#### **PLANNING NOTES**

Adjustable Height: The appliance height is adjustable. Recommended height for a standard 84" niche is 83 7/8". The minimum height with leveling legs fully retracted is 83 9/16". The maximum height with leveling legs fully extended is 85 1/2".

Rear Appliance Recess: The recessed area at the base can be used for routing water and electric supply lines to the appliance.

#### **ACCESSORIES (OPTIONAL) REPLFLTR55** 17006999 17007000 (PART NO. 11032531) Ethylene Filter Starter Kit Ethylene Filter Refill UltraClarityPro® Water Filter PR3642IT10 MS3642IT10 Professional Handle Kit Masterpiece® Handle Kit 4 – 36" Door Handles 4 - 36" Door Handles TFL42IT100 42" Stainless Steel Panel Set COMBIKIT10 FRAMEKIT30 Combination kit for use when Frame Kit installing two bottom freezer refrigerators side-by-side.

These warranties give you specific legal rights and you may have other rights that vary from state to state. Limited warranty from date of delivery. For complete warranty details, refer to your Use & Care manual, or ask your dealer.

Specifications are for planning purposes only. Refer to installation instructions and consult your countertop supplier prior to making counter opening. Consult with a heating and ventilation engineer for your specific ventilation requirements. For the most detailed information, refer to installation instructions accompanying product or write to Thermador indicating the model number. Specifications are correct at time of printing. Thermador reserves the right to change product specifications or design without notice. Some models are certified for use in Canada. Thermador is not responsible for products that are transported from the U.S. for use in Canada.

1 800 735 4328 | USA THERMADOR.COM | CANADA THERMADOR.CA | @2024 BSH HOME APPLIANCES CORPORATION. ALL RIGHTS RESERVED.

Page 4 of 4 4 / 24