## VCI3B36ZS **36-INCH CUSTOM INSERT**

**MASTERPIECE® COLLECTION** 









#### **FEATURES & BENEFITS**

- Suitable for standard cabinet depth applications
- Four fan speeds
- Built-in 'clean filter' reminder light illuminates after 40 hours of
- Auto mode allows the hood to adjust its speed according to the cooking style
- Delayed shut-off tackles lingering odors for up to 10 minutes
- Powerfully Quiet® ventilation systems
- Wi-Fi Enabled for a fully connected experience via the Home  $Connect^{\hbox{\it $\mathbb R$}}\,app$

### **ACCESSORIES (OPTIONAL)**

Recirculation Kit & Replacement Charcoal Filter

CHFVCI36ZS - For VCI3B36ZS and VCI6B36ZS Masterpiece® Custom Inserts only

Remote Control Panel

REMCPW - Ability to vertically install on cabinetry or wall to control hood in a convenient location



GENERAL PROPERTIES				
Operating Mode	Ducted or Recirculating			
Blower	300 Series			
Motor Location	Integrated Motor			
Number of Speed Settings	4-Stage			
Number of Lights	2			
Bulb Type	LED			
Light Lumens	100 – 150			
Light Color	3500 – 4000 K			
Total Power of the Lamps)	6 W			
Damper Included	Yes			
Grease Filter Material	Dishwasher Safe Aluminum			
Grease Filter Type	Perimetric			
Home Connect® (Wi-Fi Enabled)	Yes			
TECHNICAL DETAILS				
Watts	159 W			
Current	3.3 A			
Volts	120 V			
Frequency	60 Hz			
Plug Type	Hardwire			
Power Cord / Conduit Length	N/A			
DIMENSIONS & WEIGHT				
Overall Appliance Dimensions (Width of Canopy Included) (HxWxD) (in)	10 <sup>1</sup> /2" × 32 <sup>1</sup> /2" × 10 <sup>5</sup> /8"			
Minimum Distance Above Gas / Electric Cooking Surface	24" Electric / 30" Gas			
Diameter of Air Duct (Top)	6"			
Net Weight	27 lbs.			
WARRANTY				
Limited Warranty Parts and Labor	2 Years			



Installed in framed cabinets



Installed in frameless cabinets

Page 1 of 2 5 / 24

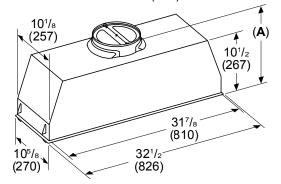
## VCI3B36ZS 36-INCH CUSTOM INSERT

#### **MASTERPIECE® COLLECTION**



#### **HOOD DIMENSIONS**

#### Measurements in inches (mm)

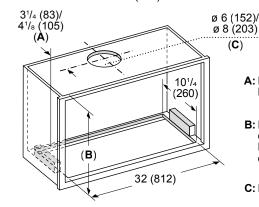


A: Total height

- With 6" duct transition = 12<sup>3</sup>/<sub>4</sub>" (324 mm)
- With 8" duct transition = 12<sup>5</sup>/<sub>8</sub>" (321 mm)

#### **CUTOUT FOR INSERT**

Measurements in inches (mm)



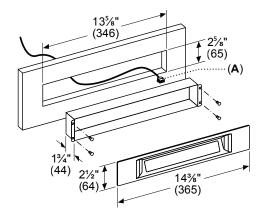
- A: Location of duct opening (from back inside edge of cabinet)
- **B:** Min. height for vertical discharge = 15" (381 mm), min. height for horizontal discharge or recirculation = 23" (584 mm)
- C: Pending model/blower size

#### **OPTIONAL ACCESSORIES**

# REMOTE CONTROL PANEL REMCPW



Convenience at your fingertips: The remote control accessory offers the freedom to extend your hood controls to a more reachable spot



A: DBus Cable length: 30 feet (9180 mm) measurements in inches (mm)

#### **HVI PERFORMANCE VALUES**

		Pressure (in. H <sup>2</sup> O)		Power (W)		CFM		Sones	
Exhaust	Duct Size	High Speed	Working Speed	High Speed	Working Speed	High Speed	Working Speed	High Speed	Working Speed
Vertical	6 in.	0.1	0.017	145	38.7	260	100	3.5	<0.3
Vertical	6 in.	0.25	_	_	_	235	_	_	_

These warranties give you specific legal rights and you may have other rights that vary from state to state. Limited warranty from date of delivery. For complete warranty details, refer to your Use & Care manual, or ask your dealer.

Specifications are for planning purposes only. Refer to installation instructions and consult your countertop supplier prior to making counter opening. Consult with a heating and ventilation engineer for your specific ventilation requirements. For the most detailed information, refer to installation instructions accompanying product or write to Thermador indicating the model number. Specifications are correct at time of printing. Thermador reserves the right to change product specifications or design without notice. Some models are certified for use in Canada. Thermador is not responsible for products that are transported from the U.S. for use in Canada.

1800 735 4328 | USA THERMADOR.COM | CANADA THERMADOR.CA | ©2024 BSH HOME APPLIANCES CORPORATION. ALL RIGHTS RESERVED.

Page 2 of 2 5 / 24