VCIN60GWS 60-INCH CUSTOM INSERT PROFESSIONAL® SERIES







FEATURES & BENEFITS

- Revel in creative freedom with Professional® Series custom inserts that can blend in with cabinetry or make a bold statement
- ★- Equipped with the Thermador Connected Experience by Home Connect[™]
 - Powerfully Quiet® system accepts integral, inline, and remote blowers
 - Beautiful illumination with multi-level, vivid LED lights
 - Features automatic mode, delay shut-off, and check filter light

ACCESSORIES (OPTIONAL)

25 ft. Blower Connector Cable - EXTNCB25W

For use with the following inline and remote blowers: VTR1030W, VTR1330W, VTI1010W

Roofplates

RFPLT1000P - For use with 1000 CFM remote blower VTR1030W and 1300 CFM blower VTR1330W

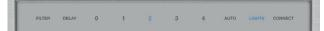
VCIN Trim Notes

NOTE: VCIN_GWS series custom insert models include hood trim pieces to complete the installation.

Remote Control Panel

REMCPW - Ability to vertically install on cabinetry or wall to control hood in a convenient location

8" Wall Cap	WC8
10" Wall Cap	WC10
Roof Jack and Transition	RJ310



GENERAL PROPERTIES

Features

Multi-Level LED Lights with Fading Transitions, Automatic Mode, Check Filter Reminder Light, Delay Shut-Off

Operating Mode	Ducted			
Maximum CFM Blower Sold Sep				
Number of Speed Settings	4-Stage			
Number of Lights	4			
Bulb Type	LED			
Total Power of the Lamps (W)	4.8 W			
Damper Included	Yes			
Grease Filter Material	Washable Stainless Steel			

Grease Filter Type

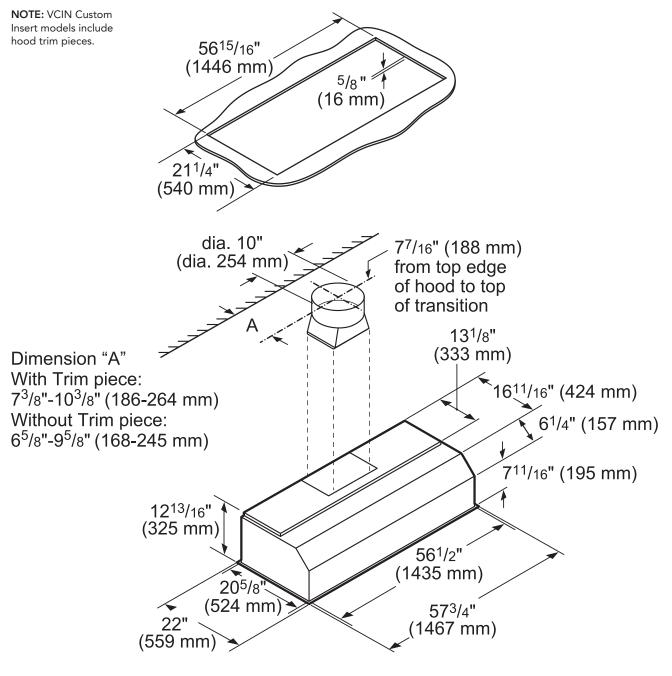
Stainless-Steel Commercial Style Baffle Filter

Home Connect™ (Wi-Fi Enabled)	Yes			
TECHNICAL DETAILS				
Watts (W)	See Chart on Page 3			
Current (A)	See Chart on Page 3			
Volts (V)	120 V			
Frequency (Hz)	60 Hz			
Plug Type	Fixed Connection			
Power Cord / Conduit Length (in)	Direct Wire at Junction Box			
DIMENSIONS & WEIGHT				
Overall Appliance Dimensions (Width of Canopy Included) (HxWxD) (in)	12 7/8 " × 56 1/4 " × 20 5/8 "			
Required Distance Above Cooktop / Range Cooking Surface	30" Electric / 30" Gas			
Diameter of Air Duct (in.) Top	10"			
Net Weight (lbs)	81 lbs			
ACCESSORIES (REQUIRED)				
Blower (Sold Separately)				
BLOWER OPTIONS				
Remote Blowers	VTR1030W - 1000 CFM			
(Mounted to Roof or External Wall)	VTR1330W - 1300 CFM			
Inline Blowers (Mounted Between Kitchen and External Wall)	VTI1010W - 1000 CFM			
Integrated Blower (Mounted in Hood)	VTN1090R - 1000 CFM			
WARRANTY				
Limited Warranty Parts and Labor	2 Year			

PROFESSIONAL® SERIES



HOOD DIMENSIONS



OPTIONAL ACCESSORIES

REMOTE CONTROL PANEL REMCPW



Convenience at your fingertips: The remote control accessory offers the freedom to extend your hood controls to a more reachable spot

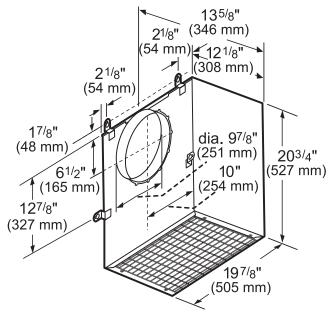




			ELECTRIC LOAD						
MODEL	DESCRIPTION		VTN630W	VTN1090W	VTI610W	VTI1010W	VTR630W	VTR1030W	VTR1330W
VCIN60GWS	60" Custom Insert	Amps	4.6	8.0	6.5	8.4	6.5	8.4	11.9
		Watts	552	960	780	1,008	780	1,008	1,428

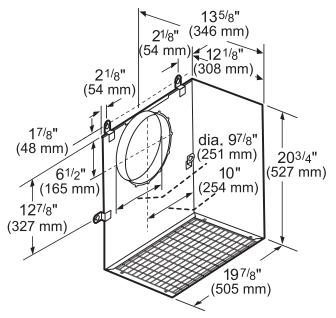
REMOTE BLOWERS (MOUNTED TO ROOF OR EXTERNAL WALL)

VTR1030W-1000 CFM



measurements in inches and mm

VTR1330W-1300 CFM



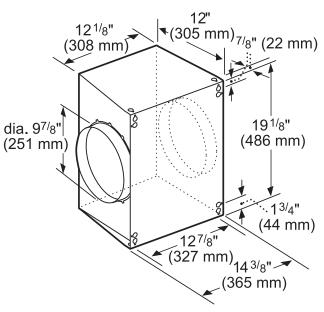
measurements in inches and mm

PROFESSIONAL® SERIES

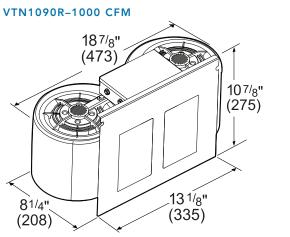


INLINE BLOWERS (MOUNTED BETWEEN KITCHEN AND EXTERNAL WALL)

VTI1010W-1000 CFM



measurements in inches and mm



measurements in inches and mm

PROFESSIONAL® SERIES

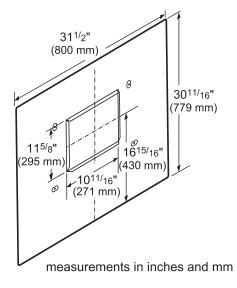


REMOTE BLOWER ACCESSORIES

ROOFPLATE-RFPLT1000P

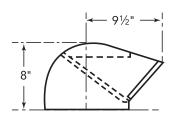
EXTNCB25W

For use with the following Inline and Remote Blowers: VTR1030W, VTR1330W, VTI1010W



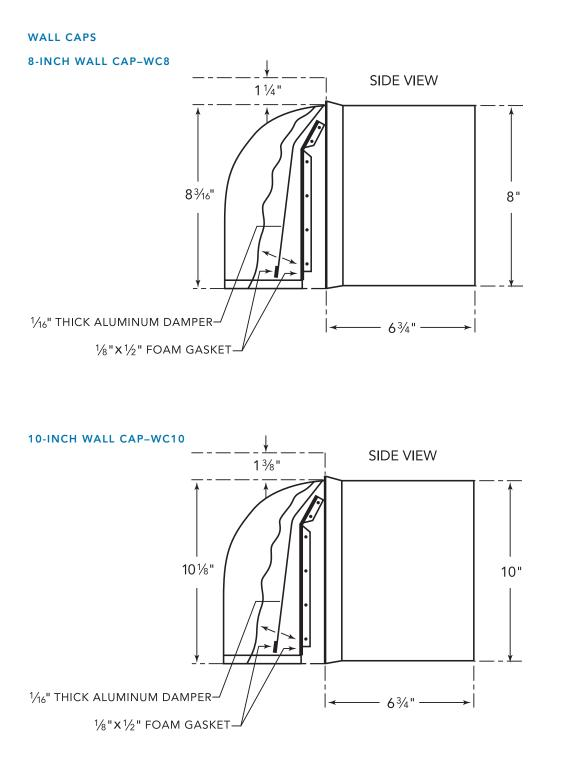
ROOF JACK & TRANSITION

ROOF JACK-RJ310



PROFESSIONAL® SERIES





These warranties give you specific legal rights and you may have other rights that vary from state to state. Full warranty and limited warranty from date of installation. For complete warranty details, refer to your Use & Care manual, or ask your dealer.

Specifications are for planning purposes only. Refer to installation instructions and consult your countertop supplier prior to making counter opening. Consult with a heating and ventilation engineer for your specific ventilation requirements. For the most detailed information, refer to installation instructions accompanying product or write to Thermador indicating the model number. Specifications are correct at time of printing. Thermador reserves the right to change product specifications or design without notice. Some models are certified for use in Canada. Thermador is not responsible for products that are transported from the U.S. for use in Canada.

1 800 735 4328 | USA THERMADOR.COM | CANADA THERMADOR.CA | ©2018 BSH HOME APPLIANCES CORPORATION. ALL RIGHTS RESERVED.