





### FEATURES & BENEFITS

- Revel in creative freedom with Professional® Series custom inserts that can blend in with cabinetry or make a bold statement
- ★- Equipped with the Thermador Connected Experience by Home Connect<sup>™</sup>
  - Powerfully Quiet® system accepts integral, inline, and remote blowers
  - Beautiful illumination with multi-level, vivid LED lights
  - Features automatic mode, delay shut-off, and check filter light

### ACCESSORIES (OPTIONAL)

25 ft. Blower Connector Cable - EXTNCB25W

For use with the following inline and remote blowers: VTR630W, VTR1030W, VTR1330W, VTI610W, VTI1010W

Roofplates

RFPLT600P - For use with 600 CFM remote blower VTR630W

RFPLT1000P - For use with 1000 CFM remote blower VTR1030W and 1300 CFM blower VTR1330W

#### VCIN Trim Notes

NOTE: VCIN\_GWS series custom insert models include hood trim pieces to complete the installation.

Remote Control Panel

REMCPW - Ability to vertically install on cabinetry or wall to control hood in a convenient location

8" Wall Cap	WC8
10" Wall Cap	WC10
Roof Jack and Transition	RJ310

# **GENERAL PROPERTIES**

### Features

Multi-Level LED Lights with Fading Transitions, Automatic Mode, Check Filter Reminder Light, Delay Shut-Off

Operating Mode	Ducted
Maximum CFM	Blower Sold Separately
Number of Speed Settings	4-Stage
Number of Lights	4
Bulb Type	LED
Total Power of the Lamps (W)	4.8 W
Damper Included	Yes
Grease Filter Material	Washable Stainless Steel

Grease Filter Type

Stainless-Steel Commercial Style Baffle Filter

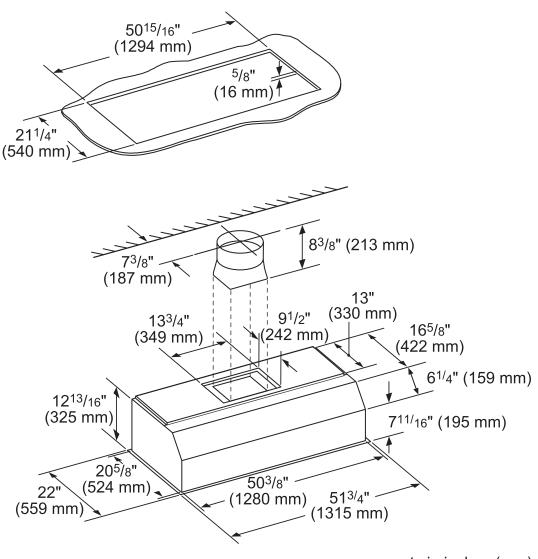
Home Connect™ (Wi-Fi Enabled)	Yes			
TECHNICAL DETAILS				
Watts (W)	See Chart on Page 3			
Current (A)	See Chart on Page 3			
Volts (V)	120 V			
Frequency (Hz)	60 Hz			
Plug Type	Fixed Connection			
Power Cord / Conduit Length (in)	Direct Wire at Junction Box			
DIMENSIONS & WEIGHT				
Overall Appliance Dimensions (Width of Canopy Included) (HxWxD) (in)	12 <b>13/<sub>16</sub>"</b> x 51 <b>3/4</b> " x 22"			
Required Distance Above Cooktop / Range Cooking Surface	30" Electric / 30" Gas			
Diameter of Air Duct (in.) Top	10"			
Net Weight (lbs)	73 lbs			
ACCESSORIES (REQUIRED)				
Blower (Sold Separately)				
BLOWER OPTIONS				
Remote Blowers	VTR630W - 600 CFM			
(Mounted to Roof or External Wall)	VTR1030W - 1000 CFM			
	VTR1330W - 1300 CFM			
Inline Blowers	VTI610W - 600 CFM			
(Mounted Between Kitchen and External Wall)	VTI1010W - 1000 CFM			
Integrated Blower (Mounted in Hood)	VTN630W - 600 CFM			
	VTN1090R - 1000 CFM			
WARRANTY				
Limited Warranty Parts and Labor	2 Year			



# HOOD DIMENSIONS

NOTE: VCIN Custom Insert models include hood trim pieces.

Cut-out for insert without liner accessory



measurements in inches (mm)

**OPTIONAL ACCESSORIES** 

## REMOTE CONTROL PANEL REMCPW



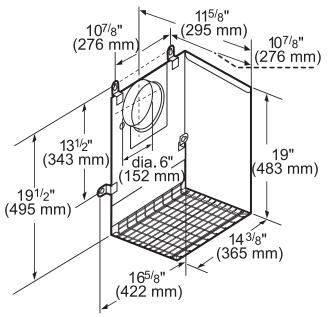
convenience at your ingertips: The remote control accessory offers the freedom to extend your hood controls to a more reachable spot



			ELECTRIC LOAD						
MODEL	DESCRIPTION		VTN630W	VTN1090W	VTI610W	VTI1010W	VTR630W	VTR1030W	VTR1330W
VCIN54GWS	54" Custom Insert	Amps	4.6	8.0	6.5	8.4	6.5	8.4	11.9
		Watts	552	960	780	1,008	780	1,008	1,428

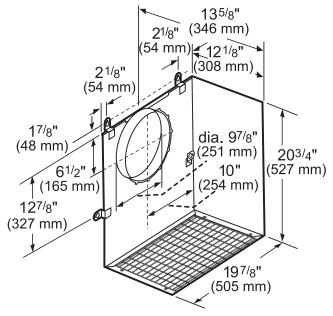
## REMOTE BLOWERS (MOUNTED TO ROOF OR EXTERNAL WALL)

## VTR630W-600 CFM



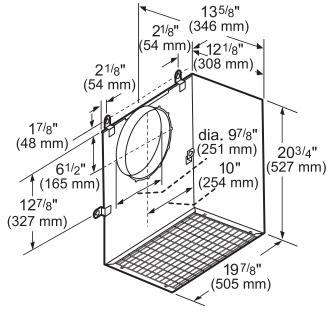
measurements in inches and mm

## VTR1030W-1000 CFM



measurements in inches and mm

# VTR1330W-1300 CFM

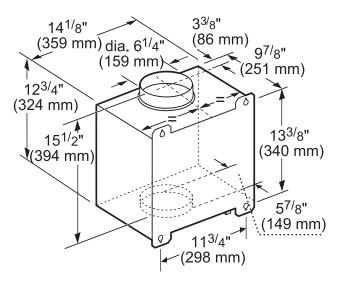


measurements in inches and mm



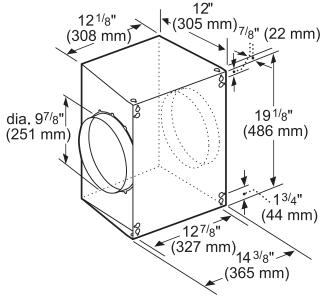
# INLINE BLOWERS (MOUNTED BETWEEN KITCHEN AND EXTERNAL WALL)

#### VTI610W-600 CFM



measurements in inches and mm

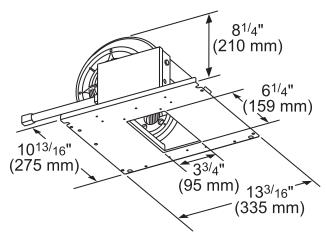
VTI1010W-1000 CFM



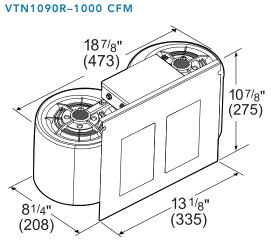
measurements in inches and mm

INTEGRATED BLOWERS (MOUNTED IN HOOD)

VTN630W-600 CFM



measurements in inches (mm)



measurements in inches and mm

Page 4 of 6

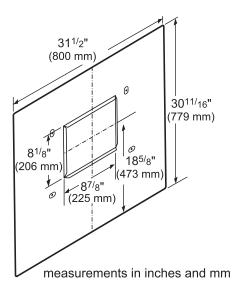
# VCIN54GWS **54-INCH CUSTOM INSERT**

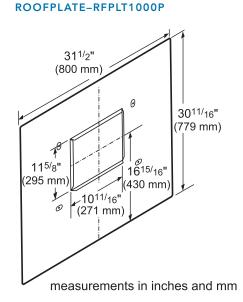
**PROFESSIONAL® SERIES** 



## **REMOTE BLOWER ACCESSORIES**

### **ROOFPLATE-RFPLT600P**



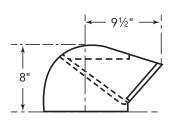


### EXTNCB25W

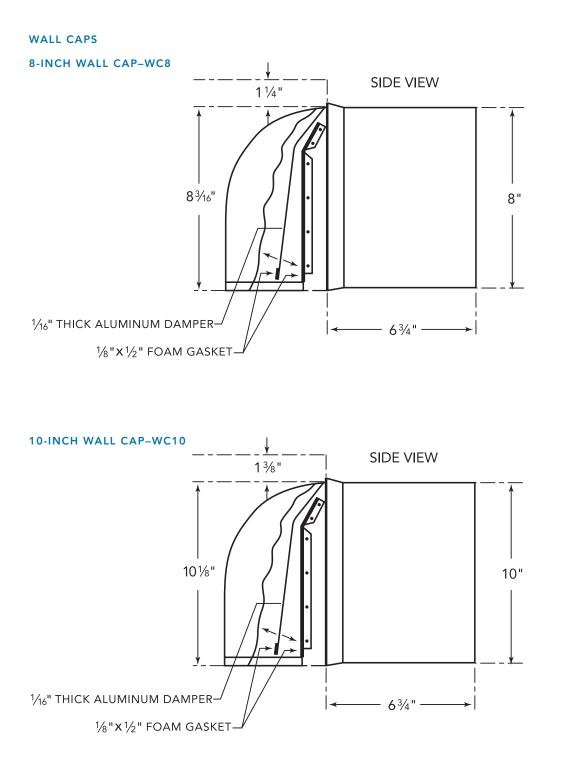
For use with the following Inline and Remote Blowers: VTR630W, VTR1030W, VTR1330W, VTI610W, VTI1010W

### **ROOF JACK & TRANSITION**

### **ROOF JACK-RJ310**







These warranties give you specific legal rights and you may have other rights that vary from state to state. Full warranty and limited warranty from date of installation. For complete warranty details, refer to your Use & Care manual, or ask your dealer.

Specifications are for planning purposes only. Refer to installation instructions and consult your countertop supplier prior to making counter opening. Consult with a heating and ventilation engineer for your specific ventilation requirements. For the most detailed information, refer to installation instructions accompanying product or write to Thermador indicating the model number. Specifications are correct at time of printing. Thermador reserves the right to change product specifications or design without notice. Some models are certified for use in Canada. Thermador is not responsible for products that are transported from the U.S. for use in Canada.

1 800 735 4328 | USA THERMADOR.COM | CANADA THERMADOR.CA | ©2018 BSH HOME APPLIANCES CORPORATION. ALL RIGHTS RESERVED.