PROFESSIONAL® SERIES











FEATURES & BENEFITS

- Revel in creative freedom with Professional[®] Series custom inserts that can blend in with cabinetry or make a bold statement
- ★- Equipped with the Thermador Connected Experience by Home Connect™
 - Powerfully Quiet® system accepts integral, inline, and remote blowers
 - Beautiful illumination with multi-level, vivid LED lights
 - Features automatic mode, delay shut-off, and check filter light

ACCESSORIES (OPTIONAL)

25 ft. Blower Connector Cable - EXTNCB25W

For use with the following inline and remote blowers: VTR630W, VTR1030W, VTR1330W, VTI610W, VTI1010W

Roofplates

RFPLT600P - For use with 600 CFM remote blower VTR630W

RFPLT1000P - For use with 1000 CFM remote blower VTR1030W and 1300 CFM blower VTR1330W

VCIN Trim Notes

NOTE: VCIN_GWS series custom insert models include hood trim pieces to complete the installation.

Remote Control Panel

REMCPW - Ability to vertically install on cabinetry or wall to control hood in a convenient location

8" Wall Cap	WC8
10" Wall Cap	WC10
Roof Jack and Transition	RJ310



GENERAL PROPERTIES

Features

Multi-Level LED Lights with Fading Transitions, Automatic Mode, Check Filter Reminder Light, Delay Shut-Off

The Reminder Light, Delay Shat On					
Operating Mode Ducted					
Maximum CFM Blower Sold Sepa					
Number of Speed Settings	4-Stage				
Number of Lights	2				
Bulb Type	LED				
Total Power of the Lamps (W) 2.4 W					
Damper Included	Yes				
Grease Filter Material	Washable Stainless Steel				

Grease Filter Type

Stainless-Steel Commercial Style Baffle Filter

Home Connect™ (Wi-Fi Enabled)	Yes		
TECHNICAL DETAILS			
Watts (W)	See Chart on Page 3		
Current (A)	See Chart on Page 3		
Volts (V)	120 V		
Frequency (Hz)	60 Hz		
Plug Type Fixed Connection			
Power Cord / Conduit Length (in)	Direct Wire at Junction Box		

DIMENSIONS & WEIGHT	
Overall Appliance Dimensions (Width of Canopy Included) (HxWxD) (in)	12 13/₁₆" x 33 3/₄" x 22"
Required Distance Above Cooktop / Range Cooking Surface	30" Electric / 30" Gas
Diameter of Air Duct (in.) Top	10"
Net Weight (lbs)	54 lbs

ACCESSORIES (REQUIRED)

Blower (Sold Separately)

BLOWER OPTIONS					
Remote Blowers (Mounted to Roof or External Wall)	VTR630W - 600 CFM				
	VTR1030W - 1000 CFM				
	VTR1330W - 1300 CFM				
Inline Blowers (Mounted Between Kitchen and External Wall)	VTI610W - 600 CFM				
	VTI1010W - 1000 CFM				
Integrated Blower (Mounted in Hood)	VTN630W - 600 CFM				
	VTN1090R - 1000 CFM				
WARRANTY					
Limited Warranty Parts and Labor	2 Year				

Page 1 of 6 08 / 18

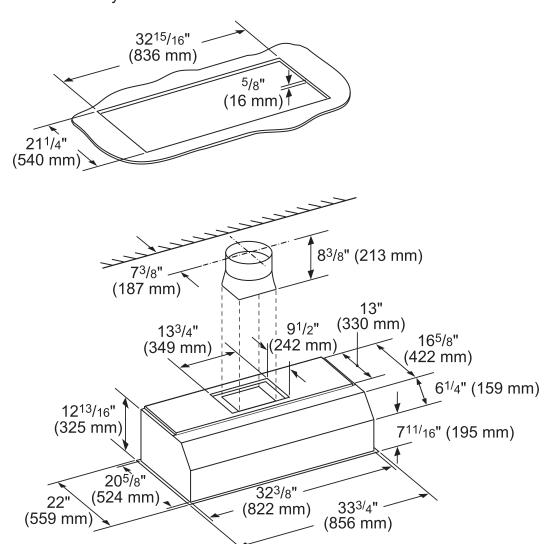
PROFESSIONAL® SERIES



HOOD DIMENSIONS

NOTE: VCIN Custom Insert models include hood trim pieces.

Cut-out for insert without liner accessory



measurements in inches (mm)

OPTIONAL ACCESSORIES

REMOTE CONTROL PANEL REMCPW



Convenience at your fingertips: The remote control accessory offers the freedom to extend your hood controls to a more reachable spot

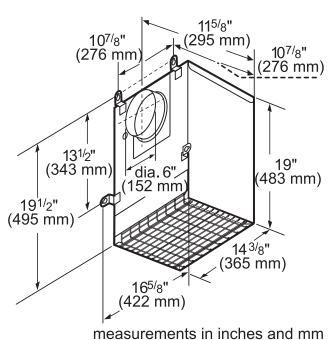
Page 2 of 6 08 / 18



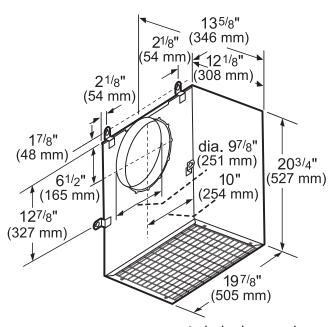
			ELECTRIC LOAD						
MODEL	DESCRIPTION		VTN630W	VTN1090W	VTI610W	VTI1010W	VTR630W	VTR1030W	VTR1330W
VCIN36GWS	36" Custom Insert	Amps	4.0	7.4	5.9	7.8	5.9	7.8	11.3
		Watts	480	888	708	936	708	936	1,356

REMOTE BLOWERS (MOUNTED TO ROOF OR EXTERNAL WALL)

VTR630W-600 CFM

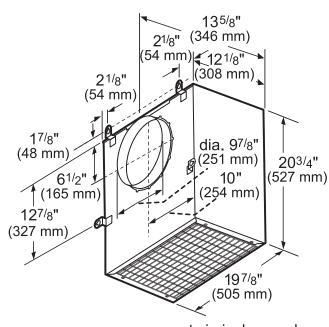


VTR1030W-1000 CFM



measurements in inches and mm

VTR1330W-1300 CFM



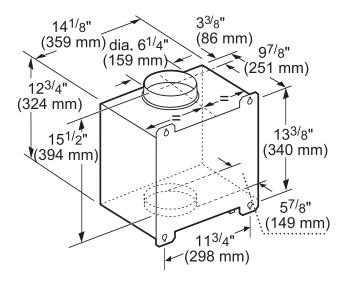
measurements in inches and mm

Page 3 of 6 08 / 18



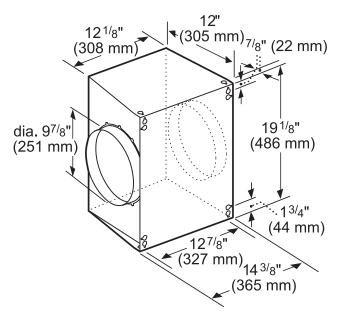
INLINE BLOWERS (MOUNTED BETWEEN KITCHEN AND EXTERNAL WALL)

VTI610W-600 CFM



measurements in inches and mm

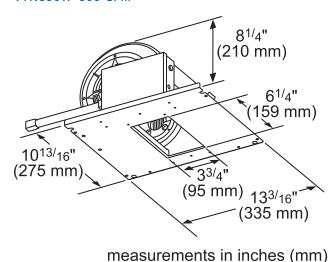
VTI1010W-1000 CFM



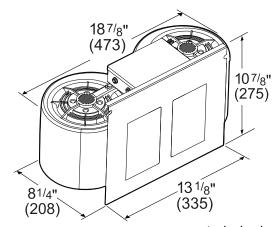
measurements in inches and mm

INTEGRATED BLOWERS (MOUNTED IN HOOD)

VTN630W-600 CFM



VTN1090R-1000 CFM



measurements in inches and mm

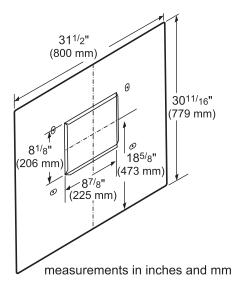
Page 4 of 6 08 / 18

PROFESSIONAL® SERIES

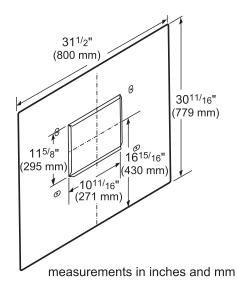


REMOTE BLOWER ACCESSORIES

ROOFPLATE-RFPLT600P



ROOFPLATE-RFPLT1000P

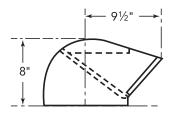


EXTNCB25W

For use with the following Inline and Remote Blowers: VTR630W, VTR1030W, VTR1330W, VTI610W, VTI1010W

ROOF JACK & TRANSITION

ROOF JACK-RJ310

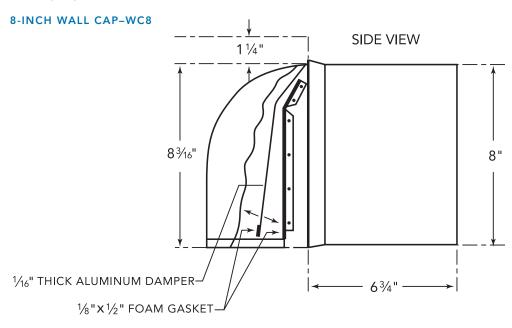


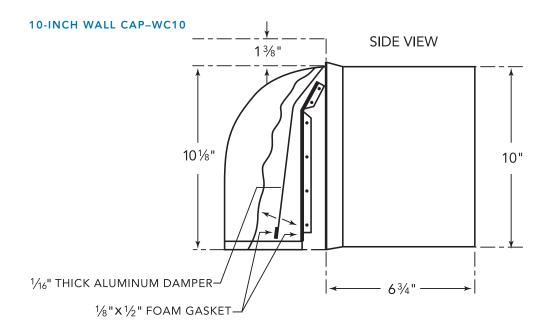
Page 5 of 6 08 / 18

PROFESSIONAL® SERIES



WALL CAPS





These warranties give you specific legal rights and you may have other rights that vary from state to state. Full warranty and limited warranty from date of installation. For complete warranty details, refer to your Use & Care manual, or ask your dealer.

Specifications are for planning purposes only. Refer to installation instructions and consult your countertop supplier prior to making counter opening. Consult with a heating and ventilation engineer for your specific ventilation requirements. For the most detailed information, refer to installation instructions accompanying product or write to Thermador indicating the model number. Specifications are correct at time of printing. Thermador reserves the right to change product specifications or design without notice. Some models are certified for use in Canada. Thermador is not responsible for products that are transported from the U.S. for use in Canada.

1 800 735 4328 | USA THERMADOR.COM | CANADA THERMADOR.CA | ©2018 BSH HOME APPLIANCES CORPORATION. ALL RIGHTS RESERVED.

Page 6 of 6 08 / 18